
COMPARATIVE MARKET ANALYSIS





Marc Barlow

Email: marc@mortgagebrokermelbourne.net.au

Mobile: 0425784352



► SUGGESTED LISTING PRICE

3/7 Curzon Street Ivanhoe VIC 3079













► APPRAISAL PRICE

Recommended Listing Price:

Appraisal Price Range: \$725,000 - \$863,000

Prepared On: 06 Feb 2015



► PROPERTY DETAILS









3/7 Curzon Street Ivanhoe, VIC, 3079

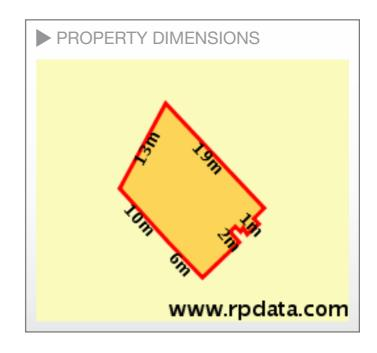
► DESCRIPTION	
PROPERTY TYPE:	Unit: Highrise
ZONING:	
LAND USE:	Res Company Share Unit (Within Multi-Storey Dev)
REAL PROPERTY DESCRIPTOR:	LOT 3 PS524223 S1:PH KEELBUNDORA

FEATURES

- · Air Conditioned
- 1 Dining Rooms
- 1 Lounge Rooms
- 5 Other Rooms
- · Scenic View
- · 2007 Year Built
- · Polished Floors
- · 0 Architectural Style
- · 0 Materials in Floor
- 0 Entertainment Features
- 0 Veranda / Deck Features

- · Close To Public Transport
- · 2 Lockup Garages
- · 3 Toilets
- 1 Family / Rumpus Rooms
- · 2 Total Floors In Building
- 1 Ensuites
- · Open Plan
- 0 Bedroom Features
- · 0 Type of Scenic View
- · 0 Materials in External Walls

SALES HISTORY	
SALE DATE	SALE PRICE



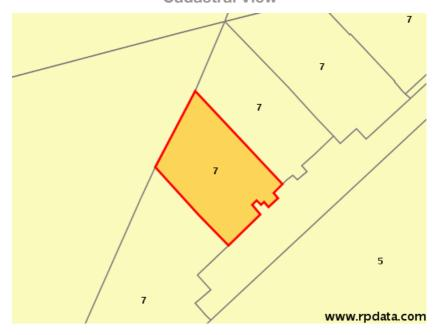


► SINGLE PROPERTY MAPPING





Cadastral View





► SOLD PROPERTIES



5 Ayton Street Ivanhoe VIC 3079

Sold Price:	\$855,000
Sold Date:	14 Nov 2014
Category:	House
Lot Plan:	1/PS627814 IVANHOE VIC









Distance: 0.48km



2/5A Ayton Street Ivanhoe VIC 3079

Sold Price:	\$855,000
Sold Date:	15 Nov 2014
Category:	Unit: Standard
Lot Plan:	2/PS627814 IVANHOE VIC







Distance: 0.49km



1/30 Beatty Street Ivanhoe VIC 3079

Sold Price:	\$1,030,000
Sold Date:	12 Sep 2014
Category:	House: Standard
Lot Plan:	1/PS722963 IVANHOE VIC









Distance: 0.82km



4/56 Belmont Road Ivanhoe VIC 3079

Sold Price:	Not Disclosed
Sold Date:	28 Nov 2014
Category:	Unit
Lot Plan:	4A/PS408618 IVANHOE VIC









Distance: 0.92km



14/139 Bond Street Ivanhoe VIC 3079

Sold Price:	\$840,000
Sold Date:	15 Nov 2014
Category:	Unit: Standard
Lot Plan:	14/PS536527 IVANHOE VIC









Distance: 0.65km



70 Jellicoe Street Ivanhoe VIC 3079

Sold Price:	Not Disclosed
Sold Date:	20 Oct 2014
Category:	House
Lot Plan:	334/LP42677 IVANHOE VIC









Distance: 0.21km



1/51 Oriel Road Ivanhoe VIC 3079

Sold Price: Not Disclosed
Sold Date: 1 Oct 2014
Category: Unit

Lot Plan:









Distance: 0.54km



115/51 Oriel Road Ivanhoe VIC 3079

Sold Price: Not Disclosed
Sold Date: 1 Oct 2014

Category: Unit: Townhouse/villa
Lot Plan: 115/LP42672 IVANHOE VIC









Distance: 0.53km



2/90 Oriel Road Ivanhoe VIC 3079

Sold Price: Not Disclosed
Sold Date: 5 Dec 2014
Category: Unit: Townhouse/villa
Lot Plan: 2/PS601406 IVANHOE VIC









Distance: 0.49km



21/22 Valentine Street Ivanhoe VIC 3079

Sold Price: \$832,000
Sold Date: 17 Sep 2014
Category: Unit: Townhouse/villa
Lot Plan: 21/LP10771 IVANHOE VIC









Distance: 0.99km



18 Carlyle Crescent Bellfield VIC 3081

Sold Price: \$670,000

Sold Date: 19 Nov 2014

Category: House: Standard

Lot Plan: 1/TP91731 BELLFIELD VIC









Distance: 0.47km



2/7 Willow Court Bellfield VIC 3081

Sold Price: \$490,000
Sold Date: 6 Dec 2014
Category: Unit: Townhouse/villa
Lot Plan:









Distance: 0.65km



ON THE MARKET



2/20 Dalveen Road Ivanhoe VIC 3079

Listing Price: \$870.000
Listing Date: 30 Jan 2015

Agency: Spencer Woods Real Estate - Northcote

Lot Plan:









Listing Type: Normal Sale
Distance: 0.25km



2/110 Hawker Street Ivanhoe VIC 3079

Listing Price: PRIVATE SALE \$719,000

Listing Date: 19 Jan 2015

Agency: Nelson Alexander Real Estate - Ivanhoe

Lot Plan: 2/PS622919 IVANHOE VIC









Listing Type: Normal Sale
Distance: 0.20km



2/54 Liberty Parade Ivanhoe VIC 3079

Listing Price: \$629,000 Listing Date: 18 Jan 2015

Agency: Miles Real Estate - Ivanhoe & Rosanna

Lot Plan: 2/PS634761 IVANHOE VIC









Listing Type: Normal Sale
Distance: 0.15km



1/119 Valentine Street Ivanhoe VIC 3079

Listing Price: Auction
Listing Date: 2 Feb 2015
Agency: Miles Real Estate

Lot Plan: 1/PS309885 IVANHOE VIC

3







Listing Type: Auction
Distance: 0.45km



MARKET COMPARISON



294 Gooch Street Thornbury VIC 3071

First Ad Price: \$850,000 Last Ad Price: \$950,000

Actual Sale Price:

% Change First to Last Ad Price: 11.76%

% Total Change:









Days On Market: 114 Distance: 0.87km



5 Ayton Street Ivanhoe VIC 3079

First Ad Price: Last Ad Price: Auction Actual Sale Price: \$855,000 % Change First to Last Ad Price:

% Total Change:

% Total Change:

% Total Change:









Days On Market: 24 Distance: 0.48km



2/5A Ayton Street Ivanhoe VIC 3079

First Ad Price: Last Ad Price: Auction Actual Sale Price: \$855,000 % Change First to Last Ad Price:







Days On Market: 30 Distance: 0.49km



4/56 Belmont Road Ivanhoe VIC 3079

First Ad Price: \$799,900 Last Ad Price: Auction Actual Sale Price: Not Disclosed % Change First to Last Ad Price: % Total Change:









Days On Market: 93 Distance: 0.92km



14/139 Bond Street Ivanhoe VIC 3079

First Ad Price: Last Ad Price: Auction Actual Sale Price: \$840,000 % Change First to Last Ad Price: % Total Change:









Days On Market: 30 Distance: 0.65km



1A/7 Curzon Street Ivanhoe VIC 3079

First Ad Price: Last Ad Price: Auction Actual Sale Price: % Change First to Last Ad Price:









Days On Market: 30 Distance: 0.02km





2/20 Dalveen Road Ivanhoe VIC 3079

First Ad Price: \$830,000 Last Ad Price:

Actual Sale Price:

% Change First to Last Ad Price:

% Total Change:









Days On Market: 146
Distance: 0.25km



322/20 Dalveen Road Ivanhoe VIC 3079

First Ad Price: \$820,000 Last Ad Price: \$830,000

Actual Sale Price:

% Change First to Last Ad Price: 1.22%

% Total Change:









Days On Market: 124
Distance: 0.24km



2/110 Hawker Street Ivanhoe VIC 3079

First Ad Price: \$620,000 Last Ad Price: \$719,000

Actual Sale Price:

% Change First to Last Ad Price: 15.97%

% Total Change:









Days On Market: 79
Distance: 0.20km



70 Jellicoe Street Ivanhoe VIC 3079

First Ad Price: \$720,000 Last Ad Price: \$815,000

Actual Sale Price: Not Disclosed

% Change First to Last Ad Price: 13.19%

% Total Change:









Days On Market: 70
Distance: 0.21km



40A Liberty Parade Ivanhoe VIC 3079

First Ad Price: \$779,950 Last Ad Price: \$779,950

Actual Sale Price: \$770,000

% Change First to Last Ad Price: 0%

% Total Change: -1.28%









Days On Market: 76
Distance: 0.16km

1/51 Oriel Road Ivanhoe VIC 3079

First Ad Price: \$585,000 Last Ad Price: \$585,000

Actual Sale Price: Not Disclosed

% Change First to Last Ad Price: 0%

% Total Change:









Days On Market: 344
Distance: 0.54km





115/51 Oriel Road Ivanhoe VIC 3079

First Ad Price: \$585,000 Last Ad Price: \$650,000

Actual Sale Price: Not Disclosed

% Change First to Last Ad Price: 11.11%

% Total Change:









Days On Market: 500
Distance: 0.53km




2/90 Oriel Road Ivanhoe VIC 3079

First Ad Price: Last Ad Price: \$589,000

Actual Sale Price: Not Disclosed

% Change First to Last Ad Price:

% Total Change:





1/119 Valentine Street Ivanhoe VIC 3079

First Ad Price: Last Ad Price: Auction
Actual Sale Price:

% Change First to Last Ad Price:









Days On Market: 4
Distance: 0.45km



18 Carlyle Crescent Bellfield VIC 3081

% Total Change:

% Total Change:

First Ad Price: Last Ad Price: Auction

Actual Sale Price: \$670,000

% Change First to Last Ad Price:
% Total Change:









Days On Market: 20
Distance: 0.47km



511/14 Poplar Crescent Bellfield VIC 3081

First Ad Price:

Actual Sale Price:

% Change First to Last Ad Price:









Days On Market: 34
Distance: 0.70km



2/7 Willow Court Bellfield VIC 3081

First Ad Price: \$510,000 Last Ad Price: \$510,000

Actual Sale Price: \$490,000

% Change First to Last Ad Price: 0%

% Total Change: -3.92%









Days On Market: 37
Distance: 0.65km



AREA PROFILE

The size of Ivanhoe is approximately 5 square kilometres. It has 20 parks covering nearly 20% of total area.

The population of Ivanhoe in 2006 was 10,607 people. By 2011 the population was 11,092 showing a population growth of 4% in the area during that time.

The predominant age group in Ivanhoe is 0-14 years.

Households in Ivanhoe are primarily couples with children and are likely to be repaying between \$1800 - \$2400 per month on mortgage repayments.

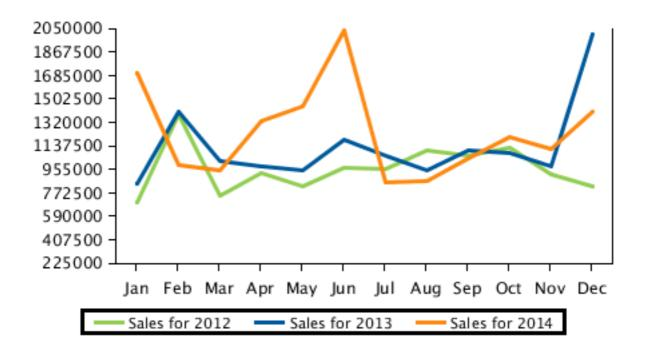
In general, people in Ivanhoe work in a Professional occupation.

In 2006, 69.0% of the homes in Ivanhoe were owner-occupied compared with 66.9% in 2011.

Currently the median sales price of houses in the area is 1,399,000.

	YEAR 2012	YEAR 2013	YEAR 2014
Period	Median Price	Median Price	Median Price
January	\$700,000	\$843,500	\$1,700,000
February	\$1,383,575	\$1,400,000	\$990,000
March	\$750,000	\$1,020,000	\$944,000
April	\$927,500	\$977,500	\$1,325,000
May	\$825,000	\$942,750	\$1,440,000
June	\$967,500	\$1,185,000	\$2,039,000
July	\$955,000	\$1,061,000	\$848,000
August	\$1,097,500	\$950,000	\$860,000
September	\$1,060,000	\$1,100,000	\$1,040,500
October	\$1,120,000	\$1,080,000	\$1,208,000
November	\$915,820	\$980,000	\$1,112,750
December	\$822,000	\$2,000,000	\$1,399,000

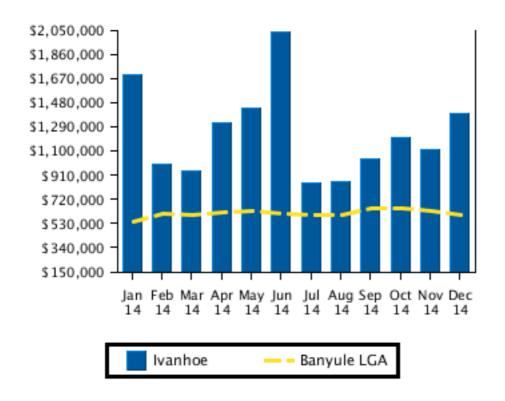






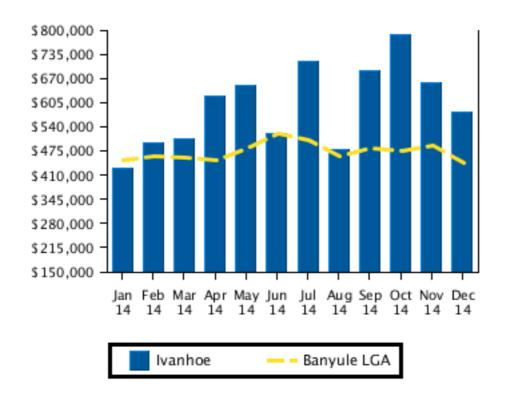
► RECENT MEDIAN SALE PRICES

	IVANHOE	BANYULE LGA
Period	Median Price	Median Price
December 2014	\$1,399,000	\$596,000
November 2014	\$1,112,750	\$625,000
October 2014	\$1,208,000	\$646,000
September 2014	\$1,040,500	\$645,000
August 2014	\$860,000	\$597,000
July 2014	\$848,000	\$600,000
June 2014	\$2,039,000	\$606,000
May 2014	\$1,440,000	\$630,000
April 2014	\$1,325,000	\$620,000
March 2014	\$944,000	\$592,000
February 2014	\$990,000	\$608,750
January 2014	\$1,700,000	\$545,000



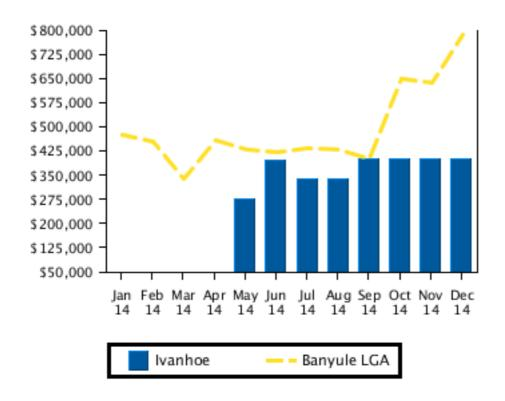


	IVANHOE	BANYULE LGA
Period	Median Price	Median Price
December 2014	\$578,750	\$441,000
November 2014	\$657,500	\$491,000
October 2014	\$786,000	\$474,25
September 2014	\$691,000	\$480,75
August 2014	\$480,000	\$461,25
July 2014	\$716,000	\$505,00
June 2014	\$523,000	\$520,00
May 2014	\$650,000	\$482,50
April 2014	\$623,750	\$450,25
March 2014	\$506,500	\$457,25
February 2014	\$496,000	\$459,00
January 2014	\$430,000	\$450,000





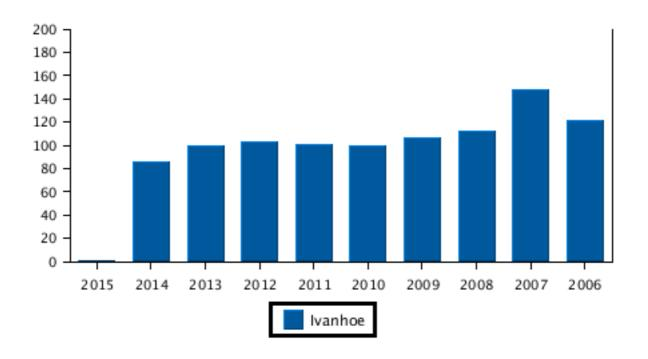
	IVANHOE	BANYULE LG/
Period	Median Price	Median Price
December 2014	\$400,000	\$785,50
November 2014	\$400,000	\$637,000
October 2014	\$400,000	\$650,00
September 2014	\$400,000	\$399,50
August 2014	\$336,500	\$430,00
July 2014	\$336,500	\$435,00
June 2014	\$395,000	\$419,00
May 2014	\$275,000	\$427,50
April 2014	\$30,000	\$459,50
March 2014	\$30,000	\$340,00
February 2014	\$30,000	\$452,50
January 2014	\$30,000	\$473,50





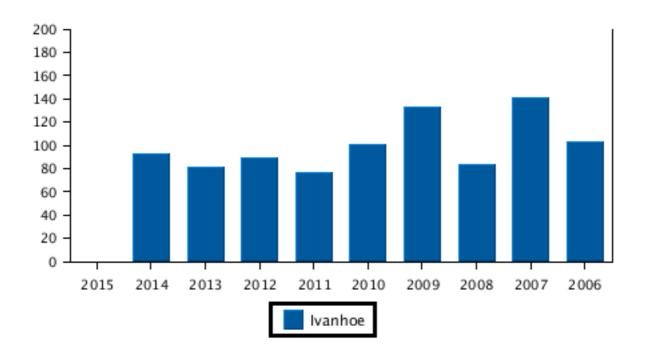
SALES PER ANNUM

	IVANHOE
Period	Number
2015	1
2014	86
2013	99
2012	103
2011	101
2010	100
2009	106
2008	112
2007	148
2006	121



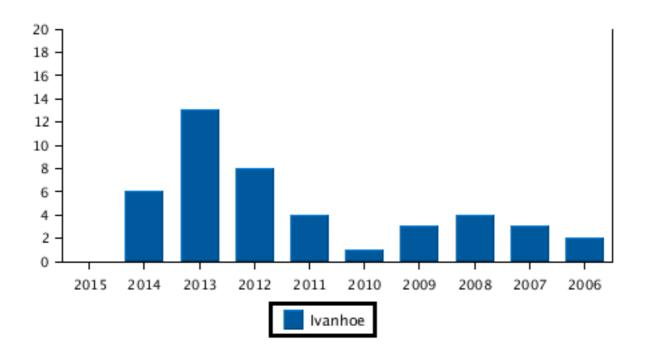


	IVANHOR
Period	Numbe
2015	(
2014	93
2013	8:
2012	89
2011	77
2010	10
2009	133
2008	83
2007	14
2006	103





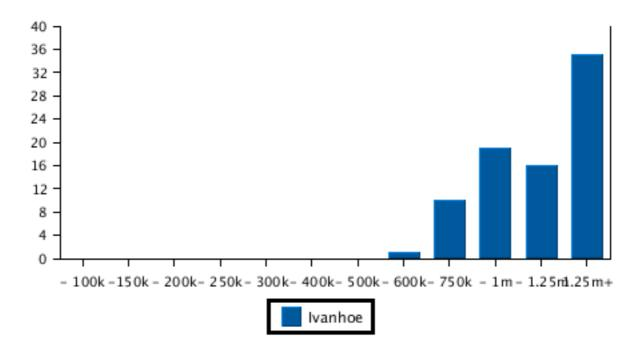
	IVANHOI
Period	Numbe
2015	
2014	
2013	1:
2012	
2011	
2010	
2009	
2008	
2007	,
2006	





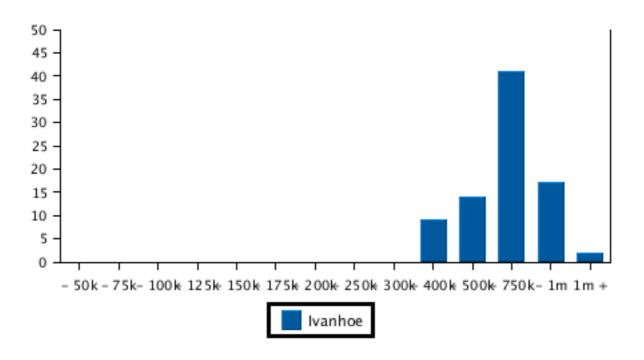
SALES BY PRICE

	IVANHOE
Price	Number
0 - 100k	C
101 -150k	C
151 - 200k	C
201 - 250k	C
251 - 300k	C
301 - 400k	C
401 - 500k	(
501 - 600k	1
601 - 750k	10
751 - 1m	19
> 1m - 1.25m	16
1.25m+	35



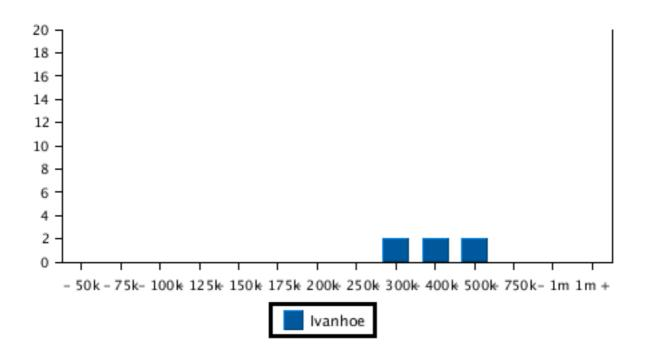


	IVANHO
Price	Numbe
0 - 50k	
51 - 75k	
76 - 100k	
101 - 125k	
126 - 150k	
151 - 175k	
176 - 200k	
201 - 250k	
251 - 300k	
301 - 400k	
401 - 500k	1
501 - 750k	4
751 - 1m	1
1m +	





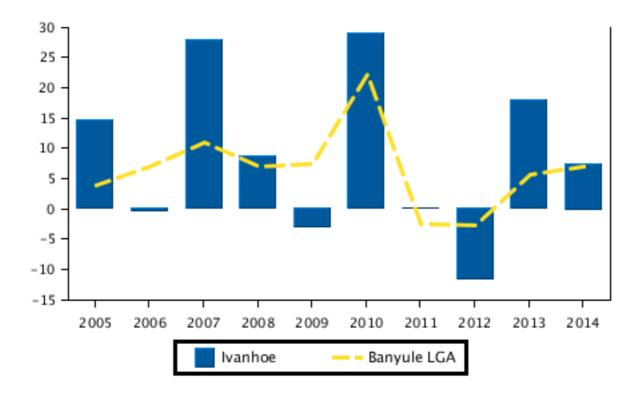
	IVANHO
Price	Numbe
0 - 50k	
51 - 75k	
76 - 100k	
101 - 125k	
126 - 150k	
151 - 175k	
176 - 200k	
201 - 250k	
251 - 300k	
301 - 400k	
401 - 500k	
501 - 750k	
751 - 1m	
1m +	





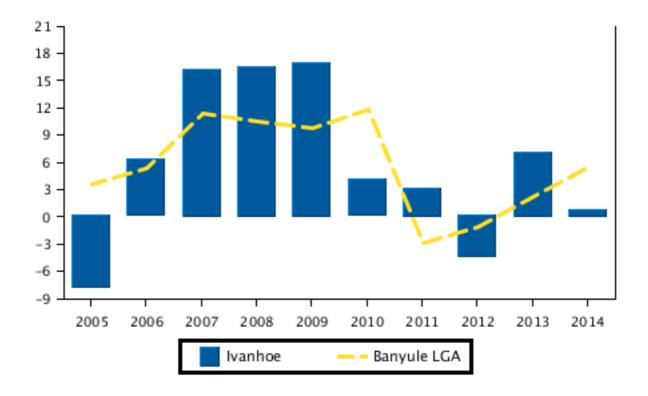
CAPITAL GROWTH MEDIAN PRICES

	IVANHOE	BANYULE LGA
Period	% Change	% Change
2014	7.5%	7%
2013	17.9%	5.6%
2012	-11.9%	-2.7%
2011	-0.2%	-2.6%
2010	28.9%	22.1%
2009	-3.2%	7.4%
2008	8.8%	6.9%
2007	28%	119
2006	-0.5%	7%
2005	14.6%	3.9%



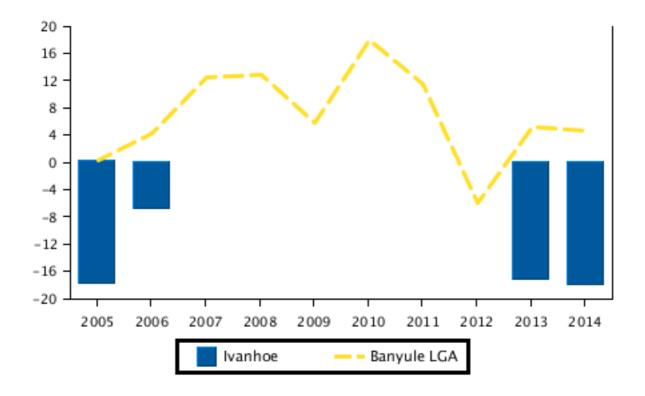


	IVANHOE	BANYULE LG
Period	% Change	% Chang
2014	0.8%	5.5%
2013	7.1%	2.3%
2012	-4.6%	-1.19
2011	3.1%	-2.9%
2010	4.1%	11.89
2009	17%	9.89
2008	16.5%	10.5%
2007	16.2%	11.39
2006	6.3%	5.3%
2005	-8%	3.6%





	IVANHOE	BANYULE LG
Period	% Change	% Chang
2014	-18.2%	4.69
2013	-17.4%	5.19
2012	0%	-6%
2011	0%	11.49
2010	0%	17.99
2009	0%	5.7%
2008	0%	12.89
2007	0%	12.49
2006	-6.9%	4.29
2005	-18.1%	0.3%





DISCLAIMER

© 2015 Copyright RP Data Pty Limited, Local, State and Commonwealth Governments. All rights reserved. No reproduction, distribution, or transmission of the copyrighted materials at this site is permitted.

In compiling this publication, RP Data has relied upon information supplied by a number of external sources. The publication is supplied on the basis that while the RP Data believes all the information in it is deemed reliable at the time of publication, it does not warrant its accuracy or completeness and to the full extent allowed by law excludes liability in contract, tort or otherwise, for any loss or damage sustained by subscribers, or by any other person or body corporate arising from or in connection with the supply or use of the whole or any part of the information in this publication through any cause whatsoever and limits any liability it may have to the amount paid to RP Data for the supply of such information.

To the extent this report has been developed using information owned by the State of Victoria, the State of Victoria owns the copyright in the Property Sales Data which constitutes the basis of this report and reproduction of that data in any way without the consent of the State of Victoria will constitute a breach of the Copyright Act 1968 (Cth). The State of Victoria does not warrant the accuracy or completeness of the information contained in this report and any person using or relying upon such information does so on the basis that the state of Victoria accepts no responsibility or liability whatsoever for any errors, faults, defects or omissions in the information supplied.